

Help for sleep problems

Preschoolers 3 - 5 years



Easy English





Hard words

This book has some hard words.

The first time we write a hard word

• the word is in blue

• we write what the hard word means.

You can get help with this book



You can get someone to help you

read this book

know what this book is about



• find more information.

About this book



This book is written by the

Department of Health and Human Services.



This book tells you about help for sleep problems in preschoolers 3 - 5 years.

Severe night waking



Severe night waking means your child

• wakes up more than 3 times per night



• stays awake for more than 20 minutes



• takes more than 30 minutes to settle



• needs to sleep in bed with you.

Help with sleep concerns

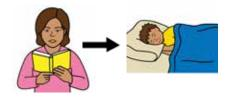


To help your child sleep make sure you

• notice the things they do when they are tired



 put your child in bed when you think they are tired



 do things in the same order every day before sleep time



 keep the room dark and quiet every night before bed.

Bed time fading

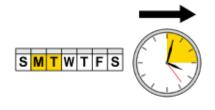
Bed time fading can help your child sleep.

Follow these steps for bed time fading.



 Write down the time when your child falls asleep for 7 nights in a row.

2. Find the latest time your child went to sleepin 7 nights and make it the new bed time.

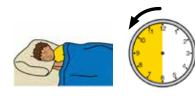


3. Make bed time 15 mins later every2 days.



4. Stop fading when your toddler goes to sleep on their own and does **not** wake up a lot at night.

Use bed time fading when your child is 2 - 3 years old.



You can use bed time fading to make bed time earlier too.

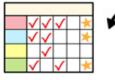


Talk to your Maternal and Child Health Nurse before you try bed time fading.

Reward chart



A **reward chart** means something good happens when your child does the right thing.





You might put a sticker on a reward chart if your child does **not** call out to you at night.





Do something fun with your child when they get 3 - 5 stickers.

Something fun might be a movie night.



If your child does **not** get a sticker do **not** make them feel bad.



Tell your child

- it is okay if they do **not** get a sticker
- they can always try to do a better job next time.

Free pass




A free pass means you let your child get **1** thing they want at bedtime. For example, read a book or give a kiss.




Tell your child after they use the free pass they must

sleep



• **not** ask for anything else.



Ignore your child if they

call out to you

• ask for something silly.



A reward chart or free pass only works if your child can



talk

• understand you.


Safe sleep



You must make sure the bedroom is safe.

For example

• get a bed that is low to the ground



• cover up cords and power points



block off stairs



lock windows.



More information

For more information contact the Department of Health and Human Services.



Website

https://www.betterhealth.vic.gov.au/healthyliving/Child-health-0-6



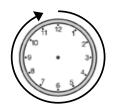
If you are worried about your toddler

contact your Maternal and Child Health Nurse



call the Maternal and Child Health Line.

Call 13 22 29



The helpline is open 24 hours per day and 7 days per week.



You can also see your doctor for more help.

More Easy English



There are more Easy English books on our website about

• sleep for preschoolers



• good sleep routines.



If you need help to speak or listen

You can use the National Relay Service or NRS if you need help to make a call.



Call the NRS help desk 1800 555 660



Go to the NRS website

communications.gov.au/accesshub/nrs

Notes			

Notes			

Notes		



To receive this publication in an accessible format email Maternal and Child Health and Parenting: MCH@dhhs.vic.gov.au.

Authorised and published by the Victorian Government, 1 Treasury Place, Melbourne.

© State of Victoria, Australia, Department of Health and Human Services, July 2020.

ISBN 978-1-76069-222-3

Available at https://www.betterhealth.vic.gov.au/healthyliving/Child-health-0-6 (pdf/online).

Certain text, images and information incorporated in this publication were created by Scope (Aust) Ltd at www.scopeaust.org.au and Tobii Dynavox.

Scope (Aust) Ltd produced this Easy English version with the Department of Health and Human Services in December 2020. The 'Easy English' style of writing is © Scope (Aust) Ltd 2020 ("Clear Written Communications - The Easy English Style Guide"). All Rights Reserved Worldwide. To contact Scope about its Easy English style of writing and its services call 1300 472 673 or visit www.scopeaust.org.au

The following materials contained in this document are not licensed to the State of Victoria, Australia, Department of Health and Human Services ('excluded materials'):

- The Picture Communication Symbols ©1981–2020 by Tobii Dynavox. All Rights Reserved Worldwide. Used with permission. Boardmaker™ is a trademark of Tobii Dynavox.
- Certain other images and photographs (as marked).

Permission must be obtained from Tobii Dynavox or any other relevant third parties (as applicable) to use, copy, reproduce, digitise, adapt, modify, communicate or publish any part of the above excluded materials.



